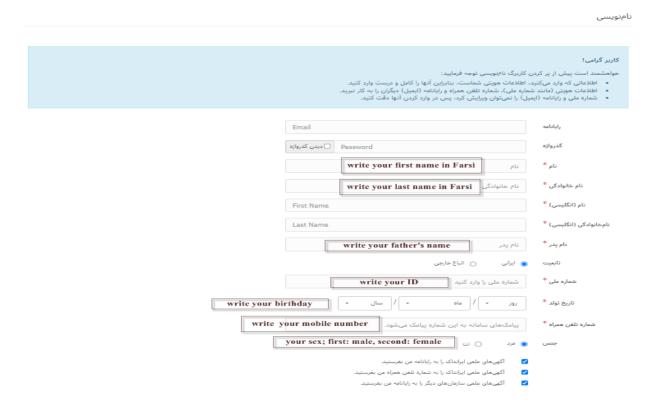
Pictorial and Textual Guidance for Submitting Theses in National Registration System for Iranian Dissertations, Theses, and Research Proposals

1. Dear student, if you have registered in the mentioned system during the proposal submission and you have been given an email and password, you do not need to register again at this stage and you can log in with the same email and password.

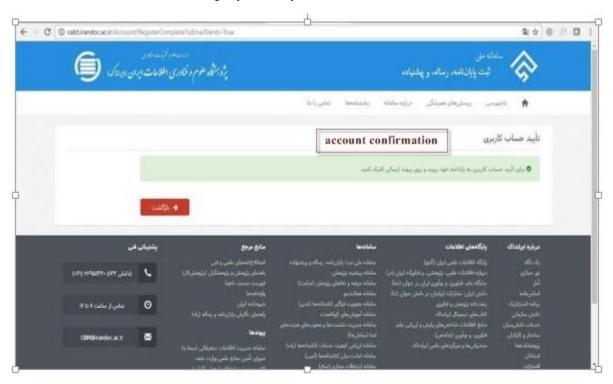
If you are logging in to the system for the first time, you need to register first. Click on the registration option.



2. In this step, enter all the requested information completely.



3. In this section, a message titled "Go to your email and click on the link sent to verify your user account" will be displayed for you.



4. Click on the link to complete the registration.



5. 5. Now you can log in to the system by using the specified email address and password.



6. After logging in to your profile, in the first step, you have to click on the start of the thesis/dissertation (in Iran).



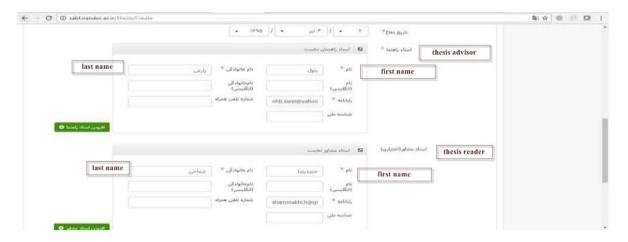
7. In this section, the student must enter **personal and academic information** carefully.



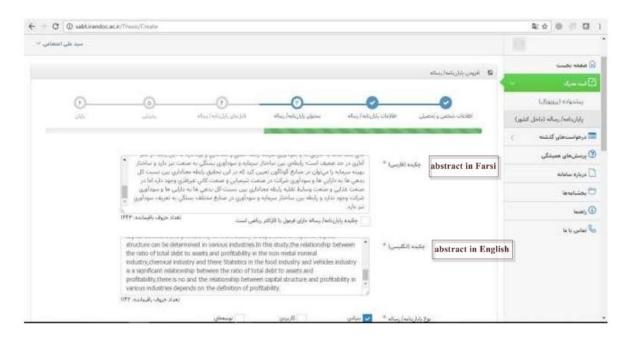
8. Then you have to complete **the thesis/dissertation information**.



9. In this part, you have to enter the information of the thesis advisor and thesis reader.



10. By completing the information of the thesis advisors and the thesis reader, the information of the thesis is completed and in the next step, the content of the thesis/dissertation must be submitted by the student in the system. Please follow the procedures completely.





Click on the next step



11. Then the thesis/dissertation text files should be uploaded to the site in both WORD and PDF formats.



Again the student must check **the entered personal and academic information** carefully.



12. After fully uploading the thesis on the site, click on finish. In this section, the tracking code will be sent to you as a sign of the completion of the submission.





Remarks and Considerations

After receiving the tracking code of the system, the PDF and Word files received from the students are given to the experts of IranDoc for review; then, 72 hours later of the approval

of the university by the IranDoc system, a confirmation email would be sent to the student's email address which has been registered in personal profile in the system. Kindly students should upload the dissertation/thesis acceptance certificate in the Golestan system in the relevant section.

Dear students, please note that any changes in your dissertation/thesis registration system will be notified by the IranDoc system in the form of an SMS to the mobile number you have entered in the system or through the email you have registered in the system.

Therefore, dear student, please fill in your personal information completely and accurately.

The link to answer the frequently asked questions of students concerning the registration of proposals and theses/dissertations in the IranDoc system is as follows:

https://sabt.irandoc.ac.ir/Home/Faq

Producer: Central Library and Document Center of Shahid Beheshti University